TRAVEL PLAN

Guided 2025: Sarria to Santiago





info@followthecamino.com +353 1 687 2144 +44 20 3411 0701 +1 877 778 1750 ©Follow the Camino - All Rights Reserved

YOUR CAMINO JOURNEY STARTS HERE

This travel plan provides a **day-by-day outline** of a sample trip, giving you a clear idea of what to expect. Keep in mind that this package can be fully **tailored** to your preferences. As a **2024 Traveler's Choice Award winner** on **TripAdvisor**, we're proud to be trusted by hundreds of travelers who praise our **seamless service**, expert **guidance**, and unforgettable **experiences**. Before you set off, take a moment to read some of their stories.



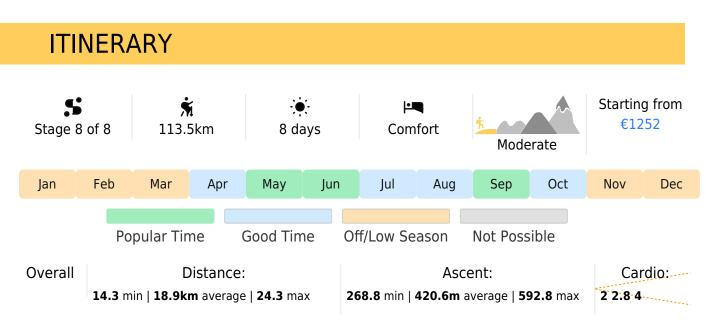
eviews from millions of Tripadvisor travellers place this winner in the top 10% worldwide.



*There is a Camino for everyone! Photos are for inspiration and may differ from your selected itinerary.

LARA K. LIZ F. Walking the french camino is one of Wonderful all round experience the best experiences of my life. Follow The Camino delivered on everything they promised with accomodation selection great I was a bit anxious before starting my Camino and transfer of luggage seamless. The actual walk but once I was into it , I had a brilliant time. walk was wonderful and matched or exceeded Follow the Camino planned my trip and my expectations. Wouldn't hesitate to use them everything went seamlessly , so all I had to do again for my next Camino. Loved it!!!! was concentrate on walking ! Il be back for sure. RANDY R. GRETA O. $\star \star \star \star$ **Follow the Camino Frances** Follow the Camino with an eighty The Camino Frances was the best vacation year old experience l've ever had. Fitness, new friends, Follow the Camino was excellent. Hotels and fantastic country. Highly recommended. included dinner and breakfast. Clean and good food. Luggage transfer seamless. Well done.

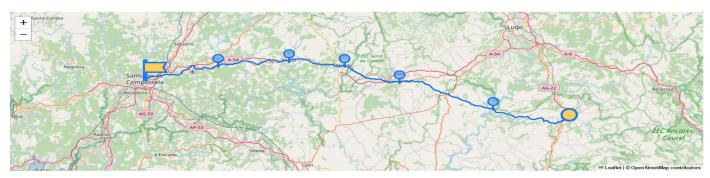
info@followthecamino.com | +353 16872144 | www.followthecamino.com Think before you print 💰 ©Follow the Camino - All Rights Reserved



For those who are short on time, but still want to experience the beauty of completing the Camino, you can walk from Sarria to Santiago de Compostela through the beautiful hilly landscapes of Galicia in just 5 days. You will still receive your certificate of completion, or Compostela, upon arrival at Santiago Cathedral. Take an extra day or 2 to experience the magical city sights at the end.

The final stage of the famous Camino Frances (or French Way) is the most popular Camino package.

Мар



Services

Included in this package

- ⊘ Luggage Transfers from Hotel to Hotel
- \odot 7 Breakfasts and 7 Dinners
- ⊘ Specially Hand-Picked Accommodations
- \odot Our Holiday or Pilgrim Pack
- ⊘ Experienced Bilingual Guide (available when the minimum number of passengers is reached)

Not included: Flights/trains, Insurance, Drinks/Lunch

Add-On

- \oplus Premium Accommodation in Santiago
- Additional Night in Santiago
 Additional Night
 A
- Day Tours to Local Sites of Interest



SARRIA

Make your way to your hotel in Sarria in time to enjoy your first evening meal, and get a good rest before you begin your Camino. If you are feeling energised before your walk, visit the town's main religious sites, Convento de la Magdalena and Iglesia Santa Marina de Sarria.



SARRIA -> PORTOMARIN

Expect a peaceful walk in shady oak woods and pretty villages on quiet country roads. The village of Barbadelo (at an elevation of 580m) has a beautiful Romanesque church that is worth a visit. The next significant village is Ferreiros. When you arrive in Portomarin (an elevation of 550m) you can relax on one of the numerous terraces of the town's main plaza.



PORTOMARIN -> PALAS DE REI

From the village, the Camino crosses the river Minho and climbs uphill. On your way, you'll be crossing Gonzar and passing the Romanesque Church of Santa María, Castromaior. The calm of the Galician Cemetery in Ligonde on a sunny day is a rest in itself. In Eirexe, the Romanesque portal of the church is a beauty, featuring a sculpture of Daniel, as well as a statue of Santiago de Peregrino. You will then arrive in Palas de Rei (at an elevation of 565m).



PALAS DE REI -> MELIDE

Today, the Camino continues slightly downhill, passing the village of Casanova and the charming village of Leboreiro. At Melide (a steady elevation of 454m), stop in one of the many restaurants to try some local specialties such as octopus a la gallega (boiled octopus served with olive oil, paprika, and salt.

Day 5	
14.3 km	

MELIDE -> ARZUA

This is the perfect start as the stroll quickly leaves Melide and heads off into quiet countryside, along forest track and through a few hamlets. At Boente de Ariba, you will pass by the ancient Church of Santiago before continuing through a forest track and reaching Catanada. You will then cross a few streams, and then you are at the last stretch to Arzua . Once in Arzua, you can then relax in the hotel.



ARZUA -> RUA

This shaded section of the Camino will pass through woods, along streams, and through sleepy villages. Take your time and visit the chapel of Santa Irena, with its unique statues of Santiago. The rest of the way to Rua-O Pino is on a quiet country road. Rua (at an elevation of 310m) is one of the less crowded stopping points before Santiago de Compostela.



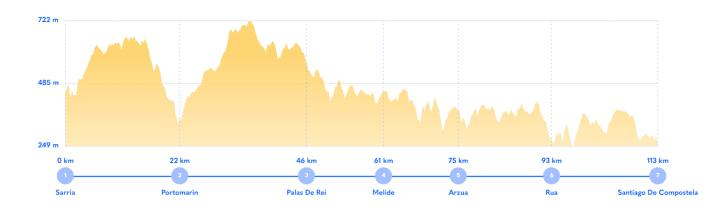
RUA -> SANTIAGO DE COMPOSTELA

You're nearly there! The next stage will be Lavacolla, where pilgrims traditionally washed in the river before reaching Santiago de Compostela. Tall eucalyptus trees line your way to Monte del Gozo, or Mount of Joy. From here, you can see your goal – the Cathedral of Santiago! After a descent to the city you'll be able to witness this UNESCO World Heritage Site up-close. Marvel at the architecture and relish the wonderful atmosphere in this cultural and spiritual mecca, and contemplate all you've experienced on your amazing journey.



SANTIAGO DE COMPOSTELA

After breakfast, we bid you farewell. If you wish to stay in the area, we recommend that you: – Take your time and visit the magnificent historic centre of Santiago. – Continue with us along the wild Camino Fisterra (Finisterre Way), and stay overnight at the hotel in the lighthouse! – Or take a bus to Fisterra to visit the unspoilt sandy coves and beaches of the west coast. With very few tourists, you are guaranteed a very special experience. Buses depart from Santiago Bus Station at 9am and 10am. Buses return to Santiago at 4:45pm and 7pm. The journey takes 3 hours.



Elevation Chart

NOTES & QUESTIONS FOR MY CAMINO PLANNER

We know that planning your Camino is a personal journey, and we want to make sure everything is just right for you. Use this space to **jot down your thoughts, questions, and preferences.** Here are some ideas to discuss with your Camino planner:

- Are the daily distances suitable for me, or should I split them into shorter walking days?
- Where would you recommend taking a rest day?
- Would I like to add a tour or special experience along the way?
- Do I need transfers to and from the airport?
- Are there any accommodations I would like to upgrade?
- Would I like luggage transfers for lighter walking days?
- Are there any dietary preferences or special requests I should mention?

Feel free to write down any other thoughts or questions below:

Your Camino planner is here to help make your journey as smooth and enjoyable as possible!

ABOUT US

At Follow the Camino, we are re not just a tour operator; we are **passionate Camino enthusiasts** who have been guiding pilgrims **since 2007** As the firs tour operator in Ireland to coordinate walks on the Camino de Santiago, we offer unrivaled expertise in designing **life-changing adventures.**

Don't hesitate to contact us at info@followthecamino.com to request your **personalized** itinerary. We can add rest days or split days to suit your pace, as well as include special day tours or unique activities to **enhance your Camino experience** Let us help you create the perfect journey tailored to your needs!

START PLANING NOW

the

H

6

info@followthecamino.com | +353 16872144 | www.followthecamino.com

Follow us on **f** O 🔀 🖸 🗟 🖗 in